

Acrel Co., Ltd.

No.253 Yulv Road, Jiading District, Shanghai, China

Author: Loki Elfin E-mail: loki@acrel.cn

Website: www.acrel-electric.fr

1. Scenario Preset

- (1) The scenario is based on a small on-grid Solar PV system without DC energy storage.
- (2) The purpose was to online monitor all common electricity parameters for each solar panel string to check their working efficiency and status for maintanance.
- (3) For site situation, suppose we have 3 inverters, 48 solar panel strings 576 solar panels in total. For each solar panel string consisted of 12 solar panels and connect to a general DC circuit for power distribution. We will target this DC circuit for monitoring. [Rated current 12A DC, rated voltage 600Vdc]. Also, each inverter connect to 16 solar panel strings.
- (4) For the places that we gonna install the energy meter and IoT gateway, they are covered by stable 4G signal.

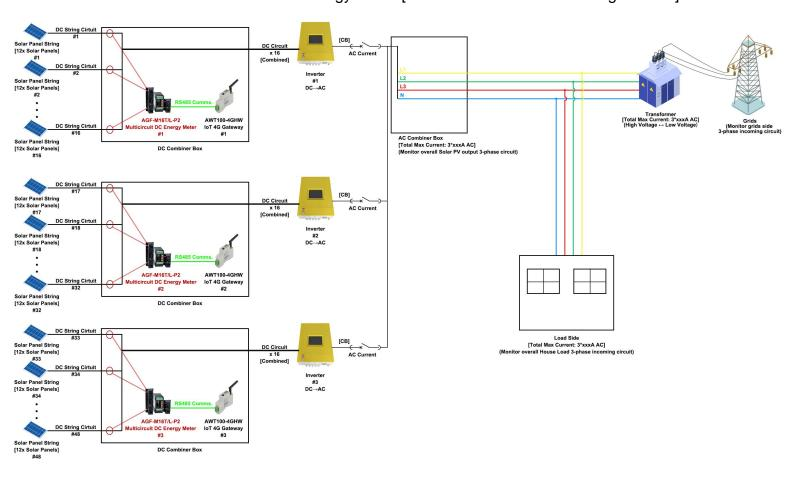
2. Devices Deployment Plan

Inverter #1 ~ Solar Panel String #1~16

- 1* AWT100-4GHW IoT 4G Gateway [for 4G data stream of AGF-M16T/L-P2 to end IoT System]
- 1* AWT100-POW Power Supply Module [for 85~265Vac/Vdc power supply of AWT100-4GHW]
- 1* AGF-M16T/L-P2 Multi-circuit DC Energy Meter [For monitor Solar Panel Sring #1~16]

Inverter #3 ~ Solar Panel String #33~48

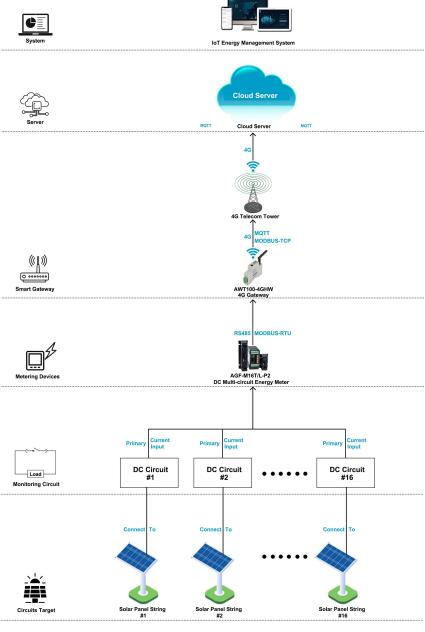
- 1* AWT100-4GHW IoT 4G Gateway [for 4G data stream of AGF-M16T/L-P2 to end IoT System]
- 1* AWT100-POW Power Supply Module [for 85~265Vac/Vdc power supply of AWT100-4GHW]
- 1* AGF-M16T/L-P2 Multi-circuit DC Energy Meter [For monitor Solar Panel Sring #33~48]



Author: Loki Elfin E-mail: loki@acrel.cn Website: www.acrel-electric.fr

2. Communication Structure&Logic

- (1) 4G Communication could be served as one of the final data upstream methods by sending the data to cloud server deployed in Internet so that Acrel IoT System could be interact with these data collected by bottom metering devices like Energy Meter
- (2) AWT100-4GHW gateway support upstream of 4G communication with MQTT and MODBUS-protocol and downstream of RS485 communication based on MODBUS-RTU protocol. AGF-M16T support upstream communication of RS485 communication based on MODBUS-RTU protocol.
- (3) Based on the communication described in item (2), Acrel AWT100-4GHW gateway could receive the data from ADL200/C energy meter using RS485 communication while sending the data further to cloud server using 4G upstream communication. Thus accomplish a complete communication from bottom metering devices to top system software.



Author: Loki Elfin E-mail: loki@acrel.cn

Website: www.acrel-electric.fr

3. Hardware Devices Overview [Energy Meter & Paired IoT Gateway]

Model 1: AWT1000-4GHW IoT 4G Smart Gateway

- Upstream Comms.: 4G LTE [MQTT, MODBUS Protocol]
- Downstream Comms.: RS485 [MODBUS-RTU Protocol]
- Support: Up to 25 Downstream Devices via RS485.
- Auxiliary Power Supply: 85~265Vac [via AWT100-POW]
- Certificate&Standard: CE; CE-RED; IEC
- More Introduciton: https://www.acrel-electric.fr/product/

awt100_4ghw_iot_smart_4g_gateway



Model 2: AWT100-POW Power Supply Module

Input: 85~265Vac

- Output: 12Vdc

- Application: Paired with AWT100-4GHW for 85~265Vac

Power Supply Input [via PIN L & PIN N]

- Certificate&Standard: CE



85~265Vac

Rated Output

12Vdc



Model 2: AGF-MxxT Multi-circuit DC Energy Meter

- Monitoring: Up 24 DC circuits.

- Rated Current: 20A DC (via paired Hall Sensor)

- Accuracy: 0.5S

- Wired Comms: RS485 Interface, MODBUS-RTU Protocol

- Certificate&Standard: CE

- More Introduction: https://www.acrel-electric.fr/product/agf_mxxt_multi_circuits_monitoring_device_for_pv

junction_box

DC Multi-circuit

Solar Panel

Up to 24 circuits

Combiner Box





Author: Loki Elfin E-mail: loki@acrel.cn

Website: www.acrel-electric.fr

5. Overall Model Selection&Quoation

(1) This Quotation doesn't include freight charge. To gain a complete quotation, please refer the actual quantity that you want to request for the actual order, once we receiving it. We will issue a Official Proforma Invoice with Acrel Stamps on it for later procedure.

		System Software					
Name		Description	System Price		Remark (Choose Host Service or Buy-out Service aft month Free Trial of Cloud IoT System)		
been sent to clou		ort all the meters across the country whose data has oud server through 4G,WiFi or Ethernet.	\$0 (recommended in pilot projtect)		3-month Free Trail (Users don't need to rent a cloud server))		
1	3.Provide IoT 4.Generate end	APP for mobile phone side and IoT WEB for PC side. rgy data report of daily, monthly and annually r-on-yeay and period-on-period energy analysis.	\$xxx/Year (For 48 Points) (Price for Host Service Only, recommended in pilot projtect)		\$xxx to buy Hosting Service for 1 monitoring connected to the system 1 year (Users don't need to rent a cloud server		
Acrel Cloud IoT Energy Manager	5.Provide vario of the system 6.Offer 3-mont	us alarm function to ensure a stable operation ind protect your property. In free trial of system with full technical support ase or pilot project.	\$xxxx/Permanent (Limitless Points) (Price for Buy-out Service Only,recommended in late projtect)		1-time charging of \$xxxx for Buy-out Service permanent use (Support OEM and a cloud se need to be rent by users)		
		Cloud Server		1			
Name		Description	Server Renting Pric			Remark	
Cloud. 2.Users of Cloud Server cloud Server System. And our Cloud IoT rent on Amazo		could be rent on the cloud server provider like Amazon ud IoT Energy Management System only need to rent ten they choose buy-out service of our Cloud IoT they are using hosting service or 3-month free trial of System, we will use our own cloud server which has been a so that users don't need to rent a cloud server. To Cloud Server is only a reference price that we have a Cloud.	According to Specs of Rented Cloud Server		Below cloud server specs could support 1000~2000 monitoings points connected to t system (Server: 8 core 16G Operation System: windows server 2016)		
		IoT Smart Gateway					
Overview Picture	USAGE&MODULE NAME	DESCRIPTION & SPECIFICATION	QUANTITY	FOB UNIT PRICE (USD)		AMOUNT (USD)	
	4G Smart Gateway AWT100-4GHW	Upstream: 4G (MQTT&MODBUS-TCP) Downstream: RS485 (MODBUS-RTU) Support: up to 20-25 Energy Meters within 400m using RS485 Wired Communication Power Supply: 85-265Vac/Vdc (via AWT100- POW Module): 24Vdc (Default) HS Code: 8517629900	3 pcs	1		1	
## 1 1 1 1 1 1 1 1 1 1 1 1 1 1 1 1 1 1	Power Supply Module AWT100-POW	Input: 85~265Vac/Vdc Output: 24Vdc Application: paired with AWT100 Series gateway for 85~265Vac/Vdc power supply input HS Code: 8504409999	3 pcs	,		/	
		DC Multi-circuit Energy Me	eter				
Overview Picture	USAGE&MODULE NAME	DESCRIPTION & SPECIFICATION	QUANTITY	FOB UN	IT PRICE (USD)	AMOUNT (USD)	
	Energy Meter AGF-M16T/L-P2	Monitoring: Up to 16 DC circuits Communication: RS485 (MODBUS-RTU) Rated Current: 20A DC [via paired Hall sensor] Auxiliary Power Supply: 1000Vdc [adapted to 600Vdc] Accuracy: 0.5S HS Code: 9028309000	3 pcs	1		ı	

Author: Loki Elfin E-mail: loki@acrel.cn

Website: www.acrel-electric.fr

7. Acrel IoT Energy Monitoring System (Partail Introduction)

Acrel IoT Energy Monitoring System could be access in 2 different ways:

(1) Access through WEB on your computer.

Access port: https://iot.acrel-eem.com/

(2) Access through APP on your mobile phone

Download Link: https://play.google.com/store/apps/details?id=com.acrel.iotems

(1) WEB Accesss (Computer):

Access Port: https://iot.acrel-eem.com/

Test Account Name: acrel

Test Account Password: 123456



(2) APP Accesss (Mobile):

Download Link: https://play.google.

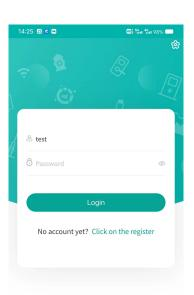
com/store/apps/details?id=com.acrel.

iotems

Test Account Name: acrel

Test Account Password: 123456





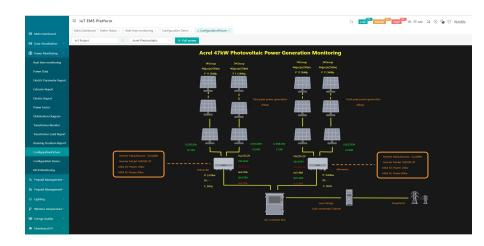
Author: Loki Elfin E-mail: loki@acrel.cn

Website: www.acrel-electric.fr

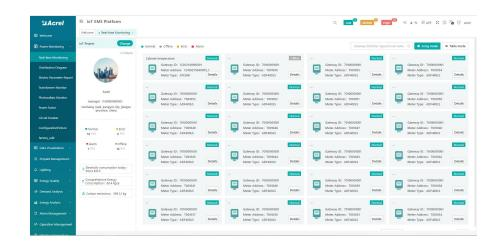
7. Acrel IoT Energy Monitoring System (Partail Introduction)

Main Function of WEB side System:

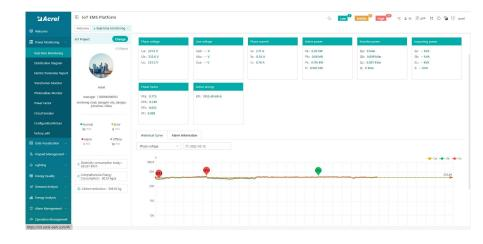
- (1) Solar PV Monitoring (2) Devices List (3) History Curve (4) Electricity Parameters Report (5) Energy Consumption Report (Daily, Monthly, Yearly) (6) User Report
- (1) Solar Panel String Monitoring: A visualization configuration mapping could be customized and bind the data with the site's monitoring devices. Realize a visualization and digitalization of solar panel working status and efficiency.



(2) Devices List: Showing the overall devices connected to Acrel System and were bond to certain project. SN code, Online-Offline status, devices model and other necessary information will be shown here.



(3) History Curve: Showing the daily history data curve of all the data that could be collected and uploaded by energy meter or other basic metering devices.



Author: Loki Elfin E-mail: loki@acrel.cn

Website: www.acrel-electric.fr

7. Acrel IoT Energy Monitoring System (Partail Introduction)

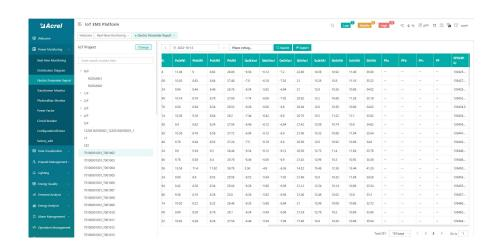
Main Function of WEB side System:

(1) Solar PV Monitoring (2) Devices List (3) History Curve (4) Electricity Parameters Report (5) Energy Consumption Report (Daily, Monthly, Yearly) (6) User Report

(3) History Curve: By selecting the items of "date" and "electricity parameter", platform can show the history curve of different data and date.



(4) Electricity Parameters Report: All the electricity parameters that could be collected by certain energy meter will showed as a report here.



(4) Electricity Parameters Report: Report on platform could be exported in "Excel" format to your computer for a brief storage when accessing the IoT EMS WEB platform.

```
| Section | Sect
```

Author: Loki Elfin E-mail: loki@acrel.cn

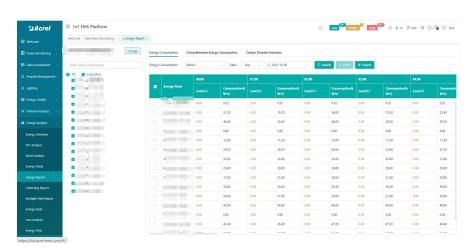
Website: www.acrel-electric.fr

7. Acrel IoT Energy Monitoring System (Partail Introduction)

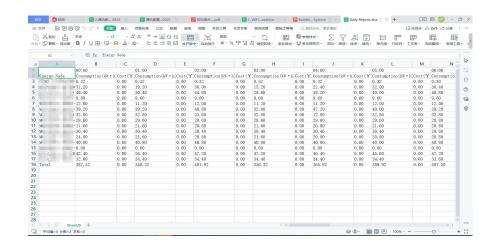
Main Function of WEB side System:

(1) Solar PV Monitoring (2) Devices List (3) History Curve (4) Electricity Parameters Report (5) Energy Consumption Report (Daily, Monthly, Yearly) (6) User Report

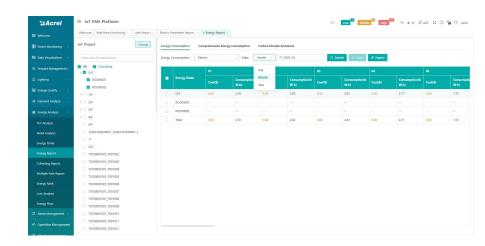
(5) Energy Report (Daily): This Interface show the daily energy consumtion report (calculated by forward active energy)



(5) Energy Report (Daily): This daily energy report could be also export to computer in "Excel" format



(5) Energy Report (Monthly& Yearly): Same as daily energy report, monthly and yearly energy report could be also checked on platform and exported in "Excel" format.



Author: Loki Elfin E-mail: loki@acrel.cn

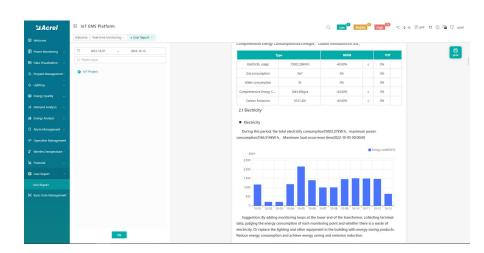
Website: www.acrel-electric.fr

7. Acrel IoT Energy Monitoring System (Partail Introduction)

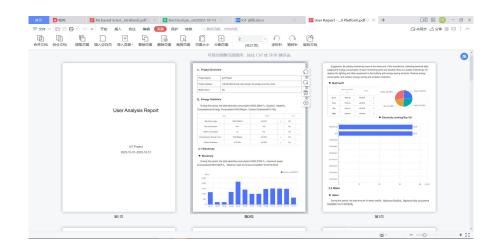
Main Function of WEB side System:

(1) Solar PV Monitoring (2) Devices List (3) History Curve (4) Electricity Parameters Report (5) Energy Consumption Report (Daily, Monthly, Yearly) (6) User Report

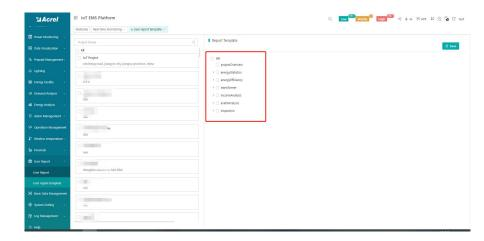
(6) User Report: A comprehensive user report including project overview, energy report, energy analysis and etc could be check on platform



(6) User Report: User report could be exported in "PDF" format into your PC for convenient check and storage.



(6) User Report: User report support template customization in buy-out service of Acrel IoT Energy Monitoirng System.



Author: Loki Elfin E-mail: loki@acrel.cn

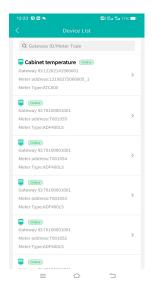
Website: www.acrel-electric.fr

7. Acrel IoT Energy Monitoring System (Partail Introduction)

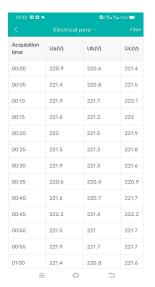
Main Function of APP side System:

(1) Devices List (2) History Curve (3) Electricity Parameters Report (4) Energy Trend (5) Energy Consumption Report (Daily, Monthly, Yearly)

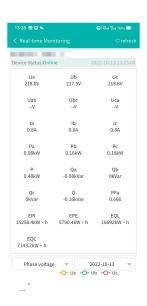
Noted: Since APP side and WEB side of Acrel IoT Energy Monitoring System share the same data, normally recommend our user to add the devices to their account using APP and check the data using WEB platform.



(1) Device List



(3) Parameter Report



(2) History Curve



(4) Energy Trend



(2) History Curve



(5) Energy Report